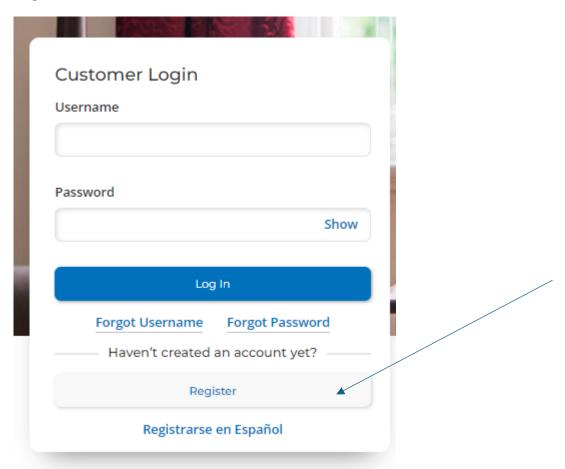
HOW TO REGISTER WITH CIGNA

- Mycigna.com
- > Register



Before you continue

If you're the subscriber (you signed up for the plan through your employer or on your own through a health exchange), you'll need:

- Your Social Security Number
- OR Cigna Healthcare ID number (found on the front of your ID card)
- OR Medicare number

If you're the dependent (the child or spouse/partner covered under someone else's plan), you'll need:

- Your Social Security Number
- OR Cigna Healthcare ID number (found on the front of your ID card)
- OR the subscriber's Social Security number
- AND the subscriber's home ZIP code

For Employee Assistance Program (EAP) or Confide only, you'll need:

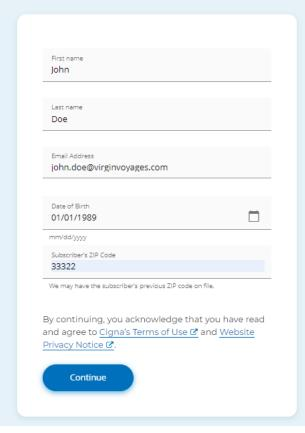
• The Employer Name or ID

Make sure:

- You're enrolled in a Cigna plan with coverage based in the United States (International customers should register with Cigna Envoy <a>™)
- Your date of birth and ZIP code match what's on file with your employer (if your plan is offered through work)

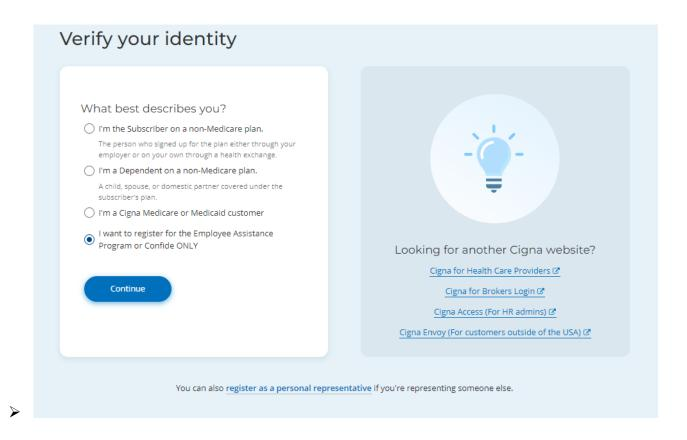
Start Registration

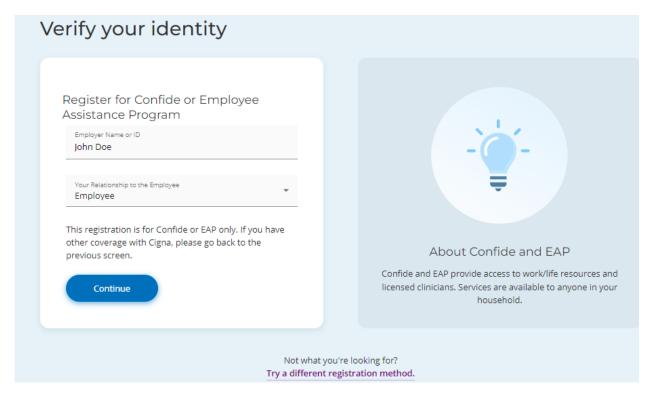
Start by entering a few details



Register your myCigna account for easy secure access to your plan benefits.

Download your digital ID card Manage accounts and claims Access virtual care resources





This is as far as I could get without having the correct information